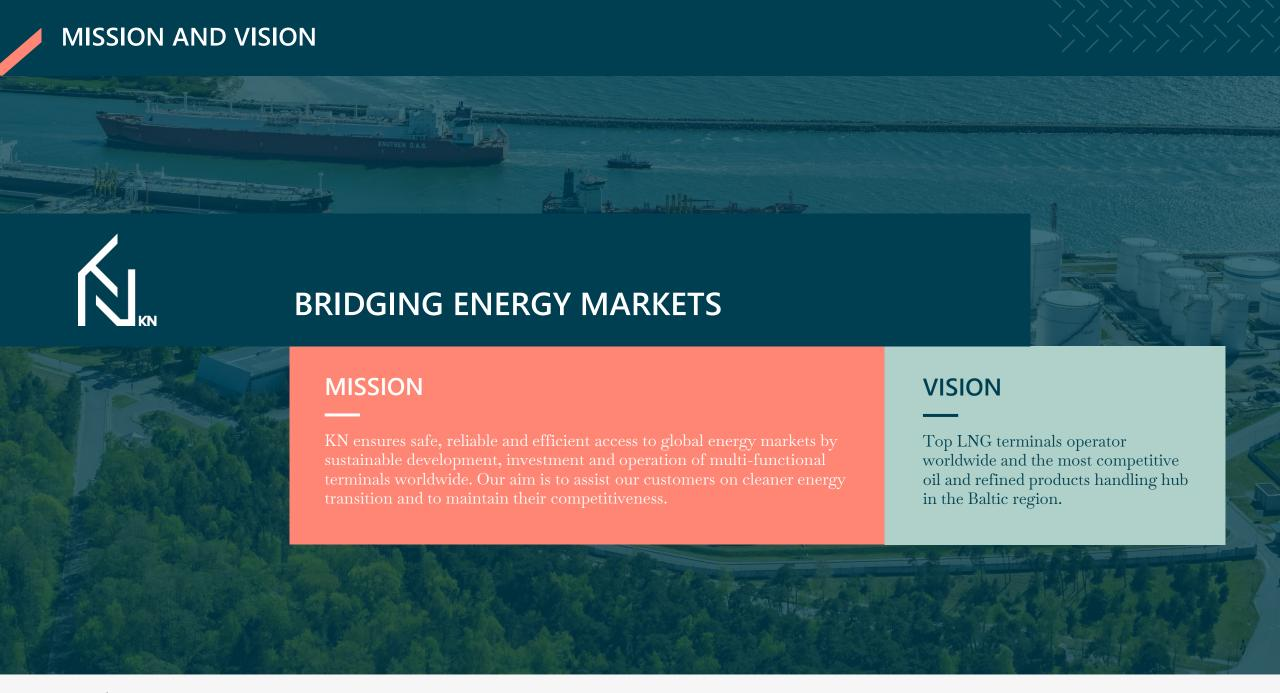


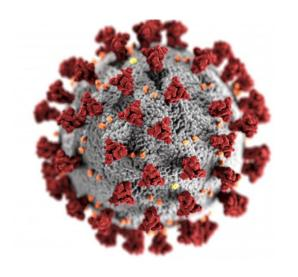
# CONTENT





# Priority for the immunity to COVID-19

- Currently more than two thirds of KN employees in Lithuania are immunized against COVID-19 (are fully vaccinated or have natural immunity after infection). The Company continues to apply various preventive measures to ensure safety of Group's and Company's employees and continuity of business operations.
- In 2021, KN results will be further impacted by the continuous effect of global pandemics, which is still influencing oil business segment.
- Given the uncertainty of market conditions, the unpredictable impact of COVID-19 and its prolongation, KN will carefully monitor the potential developments in the second half year of 2021 and will assess the situation accordingly.



### **2021 Q2 ANNOUNCEMENT**

#### MAY 6

AB "Klaipedos nafta" closed the list of shareholders for dividend payment on 14-05-2021 at the end of the 10th working day after the General Meeting of Shareholders which adopted the appropriate decision. KN has paid dividend 0,0198 euros per share on (starting from) 24-05-2021. Total amount of dividends paid 7.5 MEUR.

#### JUNE 7

After the closure of annual terminal capacities allocation procedure and conclusion of respective agreements, for the period from the 1st of October 2021 until the 30th of September 2022, LNG regasification capacities were allocated. Part of the terminal capacities was ordered by the new terminal user, the Norwegian energy company Equinor ASA.

#### **JUNE 15**

With the permission of the Ministry of Finance of the Republic of Lithuania, obtained by AB Klaipėdos nafta, came into force the Company's board decision to increase the authorised capital of the Company's subsidiary UAB "SGD terminalas" in the amount of EUR 25 000. The new wording of the Articles of Association of the subsidiary has been registered on July 15th.

#### **MAY 10**

Board of the Company adopted the following decision: from 08-05-2021 to elect Linas Kilda as a Director of UAB "SGD logistika" subsidiary and from 08-05-2021 to elect Mindaugas Navikas as a Director of subsidiaries UAB "SGD terminalas" and UAB "SGD SPB".

### JUNE 8

KN prepared Social Responsibility Report for 2020. Report is prepared following the international Global Reporting Standards (GRI). Report can be found here.

#### **JULY 28**

The Board of the Company has approved the renewed Dividend Policy. The renewed Dividend Policy provides that the amount of dividends for the years 2021-2024 is calculated by eliminating from the Company's distributable profit unrealised foreign exchange rates impact and other unrealised gains (losses).

## 2021 Q2 HIGHLIGHTS





We continue to strive for efficiency and implement LEAN in the company. In addition to the already established methods - Asaichi, 5S and Kaizen Teian - this year we are starting to implement the VACA method. It is estimated that within 2021H1 Kaizen Teian's method brought use of nearly 190 thousand euro.

MAY. KN, together with consultants from Solomon Associates, has launched a study to assess the competitiveness of KN operated oil terminals through the prism of business processes and resources used. The results of the study will contribute to greater operational efficiency and strengthen the competitiveness of KN.

JUNE. Piotr Naimski, Poland's Government Plenipotentiary for Strategic Energy Infrastructure, visited KN terminals together with Lithuanian Minister of Energy Dainius Kreivis. The guests discussed the energy co-operation between Poland and Lithuania and the possibilities of bilateral economic co-operation between Lithuania and Poland when gas pipeline connection (GIPL) between two countries will begin operating in 2022.

JUNE. In the annual election of the most desirable employers organized by the Lithuanian business daily "Verslo žinios", KN became the most desirable employer in the sector of transport and storage companies, and took the 5th place among all Lithuanian employers.

JUNE. Lithuanian Minister of the Environment Simonas Gentvilas visited KN Klaipėda oil terminal and got acquainted with the most important environmental project of this year - a new air pollutant treatment plant, which cleans pollutants collected from 16 oil product tanks and the railway loading platform. The main purpose of this device is to reduce odors generated during activities.

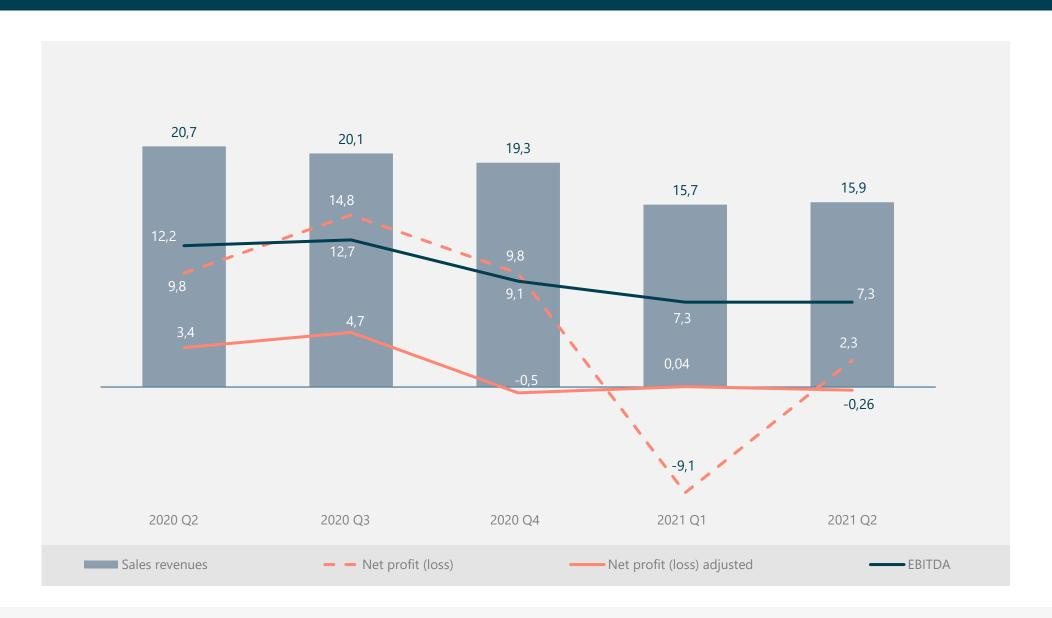








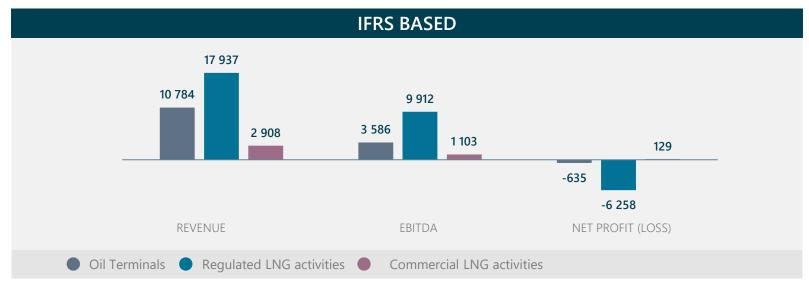
# CONSOLIDATED KN FINANCIAL RESULTS (UNAUDITED) FOR 2021 Q2, MEUR

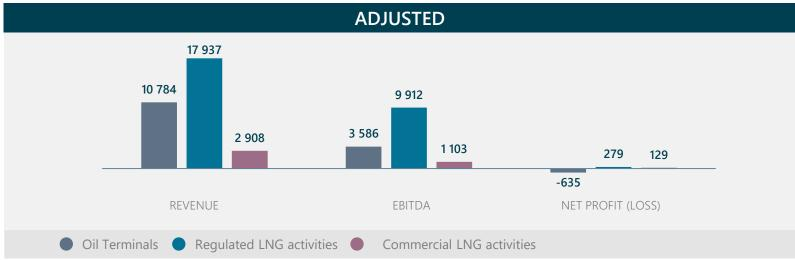


# CONSOLIDATED KN FINANCIAL RESULTS (UNAUDITED) FOR 2021 HY1, MEUR



## FINANCIAL RESULTS BY SEGMENTS (UNAUDITED) FOR 2021 HY1, TEUR





### **SEGMENTS EXPLANATION**

- Oil Terminals (OT):
- Klaipėda Oil Terminal and
- Subačius Oil Terminal
- Regulated LNG activities (LNGT):
- Klaipėda LNG Terminal
- Commercial LNG activities (comLNG):
- small-scale LNG reloading station in Klaipėda
- operation of LNG terminal in Açu port in Brazil and
- Business development projects and consultations.

### HY1 FINANCIAL RESULTS, OIL SEGMENT, TEUR

## **Business factors**

- The volumes of oil product handled via Klaipėda oil terminal (KOT) during HY1 2021 were influenced mainly by restrictions in European countries due to COVID-19 pandemic in Q1 as well as the scheduled repair and maintenance works at the plant of one of the main customers in Q2.
- Sanctions to Belarus were introduced by Council Regulation (EU) on 24th June 2021, however it has no direct impact to KN activity, as the company is not transshipping Belorussian cargoes since February 2021.
- The increase of vacant tanks volumes supply because of backwardation market in the beginning of the year intensified competition in oil products storage market, which remained intense throughout the first half of the year.
- Part of the vacant capacity of KOT was rented for gasoline storage until the end of 2021 Q2. Cooperation has been extended by concluding a new contract - for the storage of fuel oil. As well part of the vacant capacity of the terminal was rented for ethanol storage until the end of 2021 Q3.
- KOT extended the cooperation agreements of biofuel handling in 2021 and increased their transshipment by 63% in the first half of the year compared to the same period last year.
- KOT signed contracts and started importing FAME\* and MEG\*\* in May.
- KOT has signed a contract for the handling of bitumen, which is scheduled to start in August.

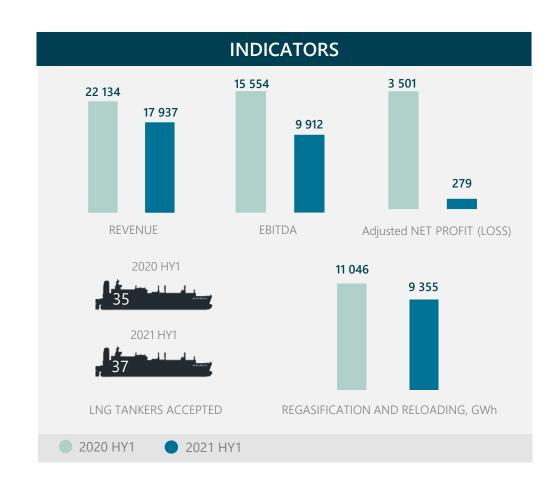




### HY1 FINANCIAL RESULTS, REGULATED LNG ACTIVITIES, TEUR

## **Business factors**

- In HY1 2021, utilization of Klaipėda's LNG terminal was 42%. The rate is in line with utilization of other European terminals. High LNG demand in Asian markets and record low injections to European gas storages impacted lower utilization rate.
- LNG security supplement reduction impact 13,4 MEUR for both HY1 2021 and 2020.
- In HY1 2021, 9 large scale and 26 small scale cargoes were accepted for loading and 2 cargoes for reloading operations.
- In HY1 2021, natural gas consumption in Lithuania increased by +17% (up to 14,7 TWh vs 12,6 TWh year ago); imports via the LNG terminal accounted for 64% of supplies.
- In HY1 2021, the average Dutch TTF Natural Gas Index was equal to 19,5 EUR/MWh in comparison to 9,2 EUR/MWh in HY1 2020 (source: ICE).



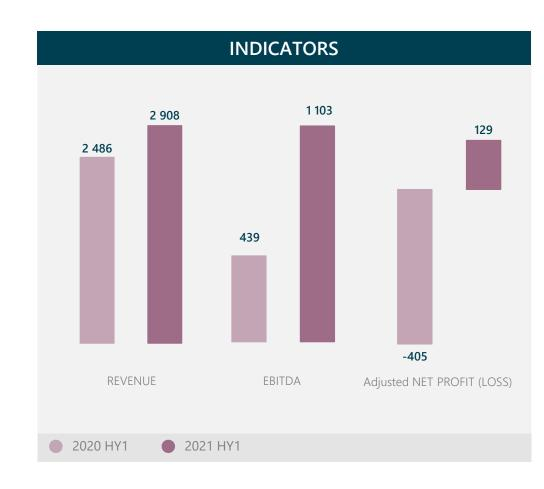
### HY1 FINANCIAL RESULTS, COMMERCIAL LNG ACTIVITIES, TEUR

## **Business factors**

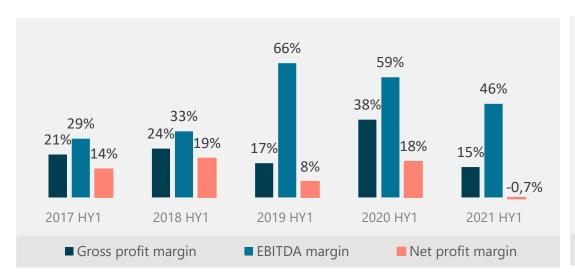
- KN, together with its subsidiary KN Açu Serviços de Terminal de GNL Ltda., provide services to UTE GNA I Geração de Energia S.A. in accordance to the Operation and Maintenance Services Agreement.
- In HY1 2021 PGNiG received 3 cargoes of liquefied natural gas (LNG) at the Klaipėda LNG reloading station, 7 cargoes of LNG since the beginning of use of Klaipėda LNG reloading station in April 2020. June 2021 became a record month from the beginning of Klaipėda LNG reloading station operation at the end of 2017 a total of 72 LNG trucks were loaded.
- KN follows public and private floating LNG terminal tenders globally and currently assesses business development opportunities in Europe, Southeast Asia, Middle East, and South America.

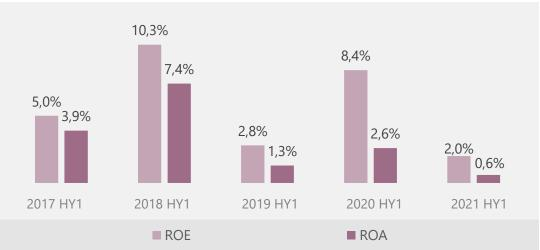
### Commercial LNG activities include:

- small-scale LNG reloading station in Klaipėda,
- operation of LNG terminal in Açu port, and
- Business Development Projects and other LNG Consultancy Services.



### PROFITABILITY AND MARKET VALUE RATIOS FOR HY1 OF 2021









<sup>\*</sup> All ratios are calculated based on adjusted figures

# BALANCE SHEET, MEUR

ASSETS		
MEUR	30-06-2021	31-12-2020
■ PPE	198,7	201,8
Right to lease property	349,8	357,1
Other non-current assets	0,7	1,1
Trade receivables	12,9	10,6
Cash and cash equivalents	59,7	51,1
Other current assets	4,5	30,0
TOTAL	626,3	651,7

LIABILITIES & EQUITY			
MEUR	30-06-2021	31-12-2020	
Non-current lease liabilities	252,8	265,3	
Loans (non-current + current)	101,5	96,5	
Other non-current liabilities	13,7	15,0	
Current lease liabilities	41,6	40,3	
<ul><li>Other current liabilities</li></ul>	14,6	18,3	
Equity	202,1	216,3	
TOTAL	626,3	651,7	



