BALTIC FARMLAND

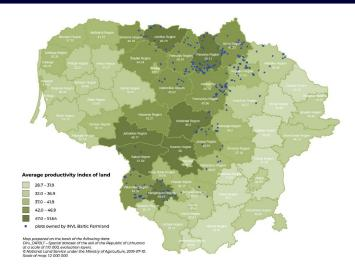
Key information of 2024

INVL Baltic Farmland, AB was established on 29 April 2014 on the basis of a part of assets split-off from one of the leading asset management groups in the Baltic region Invalda INVL.

INVL Baltic Farmland manages shares of companies investing into agricultural land. INVL Baltic Farmland has 100% in 18 companies owning approximately 3 thousand hectares of agricultural land in Lithuania.

Companies - land owners and joint-stock company INVL Baltic Farmland, on 30 June 2015 have signed a Basic Property Administration Agreement with INVL Farmland Management which administrates agricultural land owned by the companies in order to ensure steady growth of income for the shareholders and the value of the land. On 28 December 2020 the Agreement's Amendment was concluded, based on which the term of the Basic Property Administration Agreement was extended until 31 December 2025.

Shares of INVL Baltic Farmland are listed on Nasdaq Vilnius stock exchange Secondary list since 4 June 2014.



The land plots which the company owns are in the most productive regions of Lithuania. They're indicated in blue

Main characteristics of INVL Baltic Farmland shares admitted to trading

Shares issued and total voting rights granted by the issued shares, units	3,291,549	
Number of votes for the quorum of the General Shareholders Meeting, units	3,228,510	
Nominal value for one share, EUR	0.29	
Total nominal value, EUR	954,549.21	
ISIN code	LT0000128753	
Exchange, List	AB Nasdaq Vilnius, Secondary list	

The Board of INVL Baltic Farmland (term of office 2022-2026) and the Manager (director)



Alvydas Banys 25+

years in the Baltic private equity and asset management market



Indrė Mišeikytė 10+

years direct experience in the Baltic private equity market



Tomas Bubinas 25+

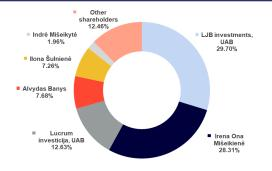
years experience in the Baltic finance and audit market



Eglė Surplienė
25+

experience in the Baltic securities market

INVL Baltic Farmland shareholders with over 5% of the authorized capital and / or votes and votes held by the Company's managers as of 31 December 2024



EUR 6.30

Share price as of 31 December 2024.

EUR 20.3 mln.

Capitalisation as of 31 December 2024.

For more information please visit: https://invlbalticfarmland.com/en/



Key information of 2024

31-12-2022	31-12-2023	31-12-2024
18,092	20,756	22,736
199	59	125
128	132	123
16,135	18,294	19,743
2,023	2,425	2,904
261	228	337
3	3	3
239	256	272
5.0	5.67	6.12
3.0	2.1	1.9
2022	2023	2024
722	794	835
1,922	2,644	1,980
-	(16)	(10)
2,310	3,094	2,374
1,968	2,643	1,836
	18,092 199 128 16,135 2,023 261 3 239 5.0 3.0 2022 722 1,922 - 2,310	18,092 20,756 199 59 128 132 16,135 18,294 2,023 2,425 261 228 3 3 239 256 5.0 5.67 3.0 2.1 2022 2023 722 794 1,922 2,644 - (16) 2,310 3,094

^{*}The Company publishes Alternative performance measures (AVR), that are in use of the Company, provides indicators definitions and calculation formulas. All the information is disclosed in the Company's web site section "Investor relations" \rightarrow "Financial information and reports" \rightarrow "Indicator formulas". The link is provided: https://invlbalticfarmland.com/en/investor-relations/financial-information-and-reports/

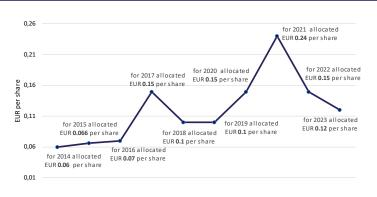
Historical relation between share price and BV, %



Share price Premium/discount vs BV,

80.6
57.5
62.0
54.7
42.3
50.5
27.0
12.3
13.9
12.4
2.9

INVL Baltic Farmland, AB schedule of dividends allocated per share since the beginning of the Company's operations



In 2018 the General Shareholders Meeting of the Company approved the new Dividend Payment Policy. According to the Policy, it is decided to allocate EUR 0.10 dividend per share.

The Annual General Shareholders Meeting of the Company held on 10 April 2024 approved to allocate a dividend of EUR 0.12 per share for the year 2023. The dividends for the year 2023 were paid from 10 May 2024.

For more information please visit: https://invlbalticfarmland.com/en/